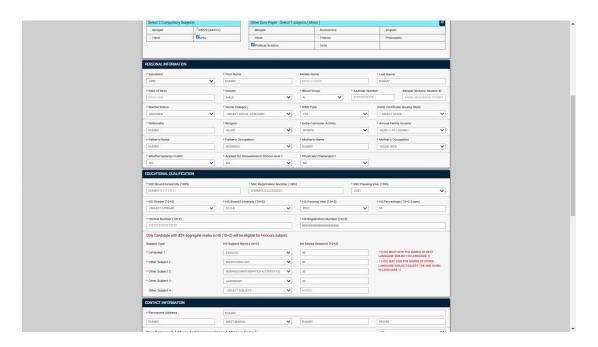
HOW TO APPLY

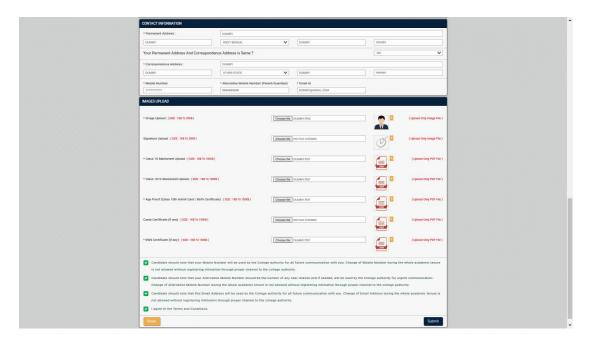
Step 1: Select the **shift** and course with their subject.



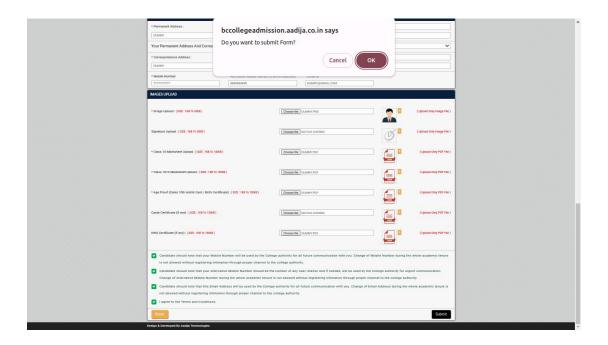
Step 2: Fill the correct **personal information** & **educational** qualification



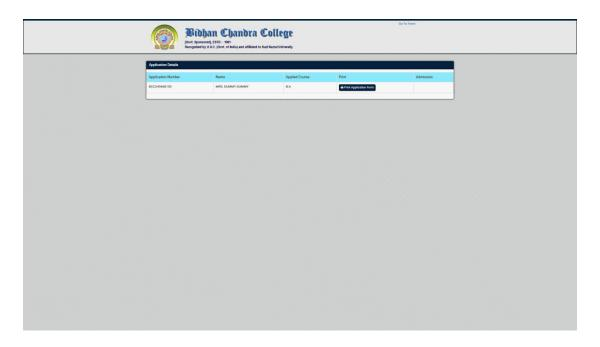
Step 3: Fill the correct contact information like permanent address, correspondence address, mobile number, alternative mobile number & email id. And upload images & important documents PDF like 10th mark sheet, 12th mark sheet, age poof & caste certificate.




Step 4: Next agree 'Terms And Conditions' & other important conditions, and now submit the form and click "OK" to submit finally otherwise click "Cancel".



Step 5: After submit click on 'Print Application Form' button for print your application form.



Step 6: Now show your **application** form.



Step 7: Now click on **print** button for print your application form